Safety of toys —

Part 2: Flammability

The European Standard EN 71-2:2006 has the status of a British Standard

ICS 97.200.50



National foreword

This British Standard is the official English language version of EN 71-2:2006, including Corrigendum May 2006. It supersedes BS EN 71-2:2003 which is withdrawn.

The UK participation in its preparation was entrusted to Technical Committee CW/15, Safety of toys, which has the responsibility to:

- aid enquirers to understand the text;
- present to the responsible international/European committee any enquiries on the interpretation, or proposals for change, and keep UK interests informed;
- monitor related international and European developments and promulgate them in the UK.

A list of organizations represented on this committee can be obtained on request to its secretary.

Cross-references

The British Standards which implement international or European publications referred to in this document may be found in the *BSI Catalogue* under the section entitled "International Standards Correspondence Index", or by using the "Search" facility of the *BSI Electronic Catalogue* or of British Standards Online.

This publication does not purport to include all the necessary provisions of a contract. Users are responsible for its correct application.

Compliance with a British Standard does not of itself confer immunity from legal obligations.

Summary of pages

This document comprises a front cover, an inside front cover, the EN title page, pages 2 to 21 and a back cover.

The BSI copyright notice displayed in this document indicates when the document was last issued.

This British Standard was published under the authority of the Standards Policy and Strategy Committee on 31 May 2006

© BSI 2006

Amendments issued since publication

Amd. No.	Date	Comments

ISBN 0 580 47907 2

EUROPEAN STANDARD

EN 71-2

NORME EUROPÉENNE EUROPÄISCHE NORM

January 2006

ICS 97.200.50

Supersedes EN 71-2:2003

English Version

Safety of toys - Part 2: Flammability

Sécurité des jouets - Partie 2: Inflammabilité

Sicherheit von Spielzeug - Teil 2: Entflammbarkeit

This European Standard was approved by CEN on 30 November 2005.

CEN members are bound to comply with the CEN/CENELEC Internal Regulations which stipulate the conditions for giving this European Standard the status of a national standard without any alteration. Up-to-date lists and bibliographical references concerning such national standards may be obtained on application to the Central Secretariat or to any CEN member.

This European Standard exists in three official versions (English, French, German). A version in any other language made by translation under the responsibility of a CEN member into its own language and notified to the Central Secretariat has the same status as the official versions.

CEN members are the national standards bodies of Austria, Belgium, Cyprus, Czech Republic, Denmark, Estonia, Finland, France, Germany, Greece, Hungary, Iceland, Ireland, Italy, Latvia, Lithuania, Luxembourg, Malta, Netherlands, Norway, Poland, Portugal, Romania, Slovakia, Slovenia, Spain, Sweden, Switzerland and United Kingdom.



EUROPEAN COMMITTEE FOR STANDARDIZATION COMITÉ EUROPÉEN DE NORMALISATION EUROPÄISCHES KOMITEE FÜR NORMUNG

Management Centre: rue de Stassart, 36 B-1050 Brussels

Contents

		oage
Forewo	ord	3
ntrodu	uction	4
1	Scope (see A.2)	5
2	Normative references	6
3	Terms and definitions	6
4 4.1 4.2 4.3 4.4 4.5	Requirements	7 7 8 9
5 5.1 5.2	Methods of test	9
5.3	the surface of the toy	
5.4 5.5 5.6	Test relating to flowing elements of toys to be worn on the head (except those covered by 4.2.2 and 4.2.3), hoods, head-dresses etc. and fabric masks which partially or fully cover the head, disguise costumes and toys intended to be entered by a child	11 14 14
<u>6</u> Annex	Test report	18
A.1 A.2 A.3	General	18
A.4	Toys to be worn on the head: beards, moustaches, wigs etc., made from <i>hair</i> , pile or material with similar features; moulded and fabric masks; hoods, head-dresses etc.; flowing elements of toys to be worn on the head, but excluding paper novelty hats of the type usually supplied in party crackers (see 4.2)	18
A.5	Toy disguise costumes and toys intended to be worn by a child in play (see 4.3)	18
A.6 A.7	Toys intended to be entered by a child (see 4.4) Test relating to disguise costumes and toys intended to be entered by a child (see 5.4.2)	19 19
Annex	ZA (informative) Clauses of this European Standard addressing essential requirements or other provisions of EU Directives	
Bibliog	graphy	

Foreword

This European Standard (EN 71-2:2006) has been prepared by Technical Committee CEN/TC 52 "Safety of toys", the secretariat of which is held by DS.

This European Standard shall be given the status of a national standard, either by publication of an identical text or by endorsement, at the latest by July 2006, and conflicting national standards shall be withdrawn at the latest by July 2006.

This document supersedes EN 71-2:2003.

This European Standard has been prepared under a mandate given to CEN by the European Commission and the European Free Trade Association, and supports essential requirements of EU Directive(s).

For relationship with EU Directive(s), see informative Annex ZA, which is an integral part of this European Standard.

According to the CEN/CENELEC Internal Regulations, the national standards organizations of the following countries are bound to implement this European Standard: Austria, Belgium, Cyprus, Czech Republic, Denmark, Estonia, Finland, France, Germany, Greece, Hungary, Iceland, Ireland, Italy, Latvia, Lithuania, Luxembourg, Malta, Netherlands, Norway, Poland, Portugal, Slovakia, Slovenia, Spain, Sweden, Switzerland and United Kingdom.

EN 71-2:2006 (E)

Introduction

This European Standard for the safety of toys consists of the following parts:

Part 1: Mechanical and physical properties

Part 2: Flammability

Part 3: Migration of certain elements

Part 4: Experimental sets for chemistry and related activities

Part 5: Chemical toys (sets) other than experimental sets

Part 6: Graphical symbol for age warning labelling

Part 7: Finger paints — Requirements and test methods

Part 8: Swings, slides and similar activity toys for indoor and outdoor family domestic use

Part 9: Organic chemical compounds — Requirements

Part 10: Organic chemical compounds - Sample preparation and extraction

Part 11: Organic chemical compounds - Methods of analysis

This European Standard is Part 2 of the standard for safety of toys, EN 71, and should be read in conjunction with Part 1.

There are very few accident data concerning the hazards associated with the flammability of toys.

1 Scope (see A.2)

This European Standard specifies the categories of flammable materials which are prohibited in all toys, and requirements concerning *flammability* of certain toys when they are subjected to a small source of ignition.

The test methods described in Clause 5 are used for the purposes of determining the *flammability* of toys under the particular test conditions specified. The test results thus obtained cannot be considered as providing an overall indication of the potential fire hazard of toys or materials when subjected to other sources of ignition.

This European Standard includes general requirements relating to all toys and specific requirements and methods of test relating to the following toys, which are considered as being those presenting the greatest hazard:

- toys to be worn on the head: beards, moustaches, wigs etc. made from hair, pile or material with similar features; moulded and fabric masks; hoods, head-dresses etc.; flowing elements of toys to be worn on the head, but excluding paper novelty hats of the type usually supplied in party crackers;
- toy disguise costumes and toys intended to be worn by a child in play;
- toys intended to be entered by a child;
- soft-filled toys (animals and dolls etc.) with a piled surface or textile surface.

NOTE Additional requirements for *flammability* of electric toys are specified in EN 50088, *Safety of electric toys* and EN 62115, *Electric toys - Safety (IEC 62115 : 2003 + A1 :2004, modified)*

2 Normative references

The following referenced documents are indispensable for the application of this European Standard. For dated references, only the edition cited applies. For undated references, the latest edition of the referenced document (including any amendments) applies.

EN 71-5:1993, Safety of toys — Part 5: Chemical toys (sets) other than experimental sets

EN ISO 2431:1996, Paints and varnishes — Determination of flow time by use of flow cups (ISO 2431:1993, including Technical Corrigendum 1:1994)

EN ISO 6941:2003, Textile fabrics — Burning behaviour — Measurement of flame spread properties of vertically oriented specimens (ISO 6941:2003)

3 Terms and definitions

For the purposes of this European Standard, the following terms and definitions apply.

NOTE Terms defined in this clause appear in italics throughout this European Standard.

3.1

flammability

ability of a material or a product to burn with a flame under specified test conditions

3.2

flaming debris

material that becomes detached from the sample during the test procedure and continues to flame as it falls

3.3

hair

slender flexible fibres intended to represent hair (see 4.2)

3.4

soft-filled toys

toy, clothed or unclothed, with soft body surfaces and filled with soft material, allowing compression of the main part of the toy readily with the hand (see EN 71-1)

3.5

surface flash

rapid spread of flame over the surface of a material without ignition of its base structure at the same time [EN 1103:1995]

3.6

molten drips

falling droplets of molten material

3.7

flammable liquids

preparations having a flash point equal to or greater than 21 °C and less than or equal to 55 °C

3.8

highly flammable liquids

preparations having a flash point below 21 °C

4 Requirements

4.1 General (see A.3)

The following materials shall not be used in the manufacture of toys:

- celluloid (cellulose nitrate), except when used in varnish, paint or glue, or in balls of the type used for table tennis or similar games, and materials with the same behaviour in fire as celluloid. Specific materials to which the test flame is applied in order to check compliance of the toy with requirements in 4.2 to 4.5 are considered to comply with this requirement if the toy meets its appropriate requirements in 4.2 to 4.5;
- materials with a piled surface which produce surface flash on the approach of a flame. Piled surfaces showing
 no momentary area of flame over the area of the piled surface remote from the test flame are considered to
 meet this requirement;
- highly flammable solids.

In addition, toys shall not contain flammable gases, *highly flammable liquids*, *flammable liquids*, flammable gels except as provided for below:

- flammable liquids, flammable gels and preparations supplied in sealed containers having a maximum volume of 15 ml per container;
- highly flammable liquids and flammable liquids being entirely retained within a porous material in capillary channels of writing instruments;
- *flammable liquids* with a viscosity greater than 260 x 10⁻⁶ m²/s corresponding to a flow time of more than 38 s when determined in accordance with EN ISO 2431 using cup No. 6;
- highly flammable liquids contained in toys covered in EN 71-5.

NOTE Different legal requirements may exist in non-EU countries.

4.2 Toys to be worn on the head

4.2.1 General

The requirements of 4.2 apply to

- beards, moustaches, wigs etc. made from hair, pile or material with similar features,
- moulded and fabric masks,
- hoods, head-dresses etc.,
- flowing elements of toys to be worn on the head,

but not to paper novelty hats of the type usually supplied in party crackers (see A.4).

When a product incorporates several features, for example a hat with an attached mask and *hair*, each part shall be tested separately to the applicable clause relevant to that particular part of the toy.

Attachments made from elastic or string which are used for the purpose of securing a mask, hat etc. on the head shall not be tested.

4.2.2 Beards, moustaches, wigs etc., made from *hair*, pile or material with similar features (e.g. free-hanging ribbons, paper or cloth strands etc.), which protrude more than or equal to 50 mm from the surface of the toy

These materials may or may not be attached to masks, hats or other products worn on the head.

When tested in accordance with 5.2, the duration of flaming shall not be more than 2 s after the removal of the test flame.

In addition, if ignition occurs, the maximum burnt length of hair, pile, or material with similar features shall be:

- a) not more than 50 % of the greatest initial length, when the initial length was 150 mm or more;
- b) not more than 75 % of the greatest initial length, when the initial length was less than 150 mm

When determining whether materials are required to be tested under 4.2.2, the distance by which the material protrudes shall be measured without applying tension to the protruding part, e.g. curly *hair* is not straightened. Plaits or braided *hair* shall be fully released and combed, where possible, before testing.

4.2.3 Beards, moustaches, wigs etc. made from *hair*, pile or material with similar features (e.g. free-hanging ribbons, paper or cloth strands etc.), which protrude less than 50 mm from the surface of the toy

These materials may or may not be attached to masks, hats or other products worn on the head.

When tested in accordance with **5.3**, the duration of flaming shall not be more than 2 s after the removal of the test flame, and the maximum distance between the upper edge of the burnt area and the point of application of the test flame shall not be more than 70 mm.

4.2.4 Full or partial moulded head masks

When tested in accordance with **5.3**, the duration of flaming shall not be more than 2 s after the removal of the test flame. The maximum distance between the upper edge of the burnt area and the point of application of the test flame shall not be more than 70 mm. Cardboard partial masks with no *hair*, pile or other attachments (other than those for securing the toys) are excluded.

4.2.5 Flowing elements of toys to be worn on the head (except those covered by 4.2.2 and 4.2.3), hoods, head-dresses etc. and fabric masks which partially or fully cover the head, but excluding those items covered by 4.3

When tested in accordance with **5.4**, the rate of spread of flame of the material shall not exceed 10 mm/s or shall self-extinguish before the second marker thread is severed.

4.3 Toy disguise costumes and toys intended to be worn by a child in play (see A.5)

These include for example cowboy suits, nurses outfits etc. and long flowing capes etc. not attached to headwear covered by 4.2.5.

If there is insufficient material to obtain a test sample of at least 610 mm x 100 mm, it is permissible to use a test sample made up of two separate pieces of material measuring 310 mm x 100 mm which - when fitted together with an overlap of 10 mm (see **5.4.1**) - will constitute a test sample of 610 mm x 100 mm.

When tested in accordance with **5.4**, the rate of spread of flame shall not exceed 30 mm/s or shall self-extinguish before the second marker thread is severed.

If the rate of spread of flame is between 10 mm/s and 30 mm/s, both the toy and the packaging shall be permanently marked with the following warning: "Warning! Keep away from fire".

4.4 Toys intended to be entered by a child (see A.6)

These include for example toy tents, puppet theatres, wigwams and play tunnels.

When tested in accordance with **5.4**, the rate of spread of flame shall not exceed 30 mm/s or shall self-extinguish before the second marker thread is severed.

When tested in accordance with **5.4**, if the sample has a rate of spread of flame greater than 20 mm/s, there shall be no *flaming debris* or *molten drips*.

If the material has non-identical surfaces, both sides shall be tested.

If the rate of spread of flame is between 10 mm/s and 30 mm/s, both the toy and the packaging shall be permanently marked with the following warning: "Warning! Keep away from fire".

Where there is insufficient material to give a test sample of at least 610 mm x100 mm, it is permissible to use a test sample made up of two separate pieces of material measuring 310 mm x 100 mm which - when fitted together with an overlap of 10 mm (see **5.4.1**) - will constitute a test sample of 610 mm x100 mm.

4.5 Soft-filled toys (animals and dolls, etc.) with a piled or textile surface

4.5.1 General

The requirements of this clause do not apply to toys with a maximum dimension of 150 mm or less. A toy shall be tested as supplied, including any clothing present with the toy and, if considered to be more onerous, with the clothes removed if removal can be accomplished without damage to the clothes or toy.

4.5.2 Soft-filled toys with a maximum dimension of 520 mm or less

When tested in accordance with 5.5, the rate of spread of flame on the surface shall not be more than 30 mm/s.

4.5.3 Soft-filled toys with a maximum dimension greater than 520 mm

When tested in accordance with 5.6, the rate of spread of flame on the surface shall not be more than 30 mm/s.

5 Test methods

5.1 General

5.1.1 Test burner

The test flame shall be obtained from a burner as described in EN ISO 6941:2003, Annex A and shall be operated with butane or propane gas.

5.1.2 Conditioning and test chamber

Before each test, the toys or samples shall be conditioned for at least 7 h in an atmosphere having a temperature of (20 ± 5) °C and a relative humidity of (65 ± 5) %.

EN 71-2:2006 (E)

Carry out the tests in a test chamber in which the movement of air is less than 0,2 m/s at the start of the test and is not affected by operation of mechanical apparatus during the test. It is essential that the volume of air in the test chamber is not affected by a reduction in the level of oxygen concentration. When an open fronted chamber is used for the test, ensure that the test sample is at least 300 mm from the walls of the chamber. Maintain the chamber at 10 °C to 30 °C and at a relative humidity of 15 % to 80 % prior to the test being carried out.

The samples shall be tested within 5 min of removal from the conditioning atmosphere.

5.1.3 Test flame

Light the burner described in **5.1.1** and pre-heat for a minimum of 2 min.

The required height of the flame shall be measured with the burner in the vertical position from the end of the burner tube to the top of the flame.

5.2 Test relating to beards, moustaches, wigs etc., made of *hair*, pile or material with similar features (e.g. free-hanging ribbons, paper or cloth strands etc.) protruding 50 mm or more from the surface of the toy

5.2.1 Test flame

Adjust the flame height to (20 ± 2) mm.

5.2.2 Test burner position

Vertical.

5.2.3 Test performance

Measure the length of the *hair*, pile or material with similar features and position the toy so that the largest dimension of the *hair*, pile or material with similar features hangs vertically or as near vertically as possible.

Apply the test flame for (2 ± 0.5) s to the lower edge or ends of the sample material so that the flame penetrates the element by approximately 10 mm.

If ignition occurs, measure the duration of flaming and the maximum length of the *hair*, pile or material with similar features that has been burnt.

5.3 Test relating to beards, moustaches, wigs etc., made of *hair*, pile or material with similar features (e.g. free-hanging ribbons, paper or cloth strands etc.), protruding less than 50 mm from the surface of the toy and full or partial moulded head masks

5.3.1 Test flame

Adjust the flame height to (20 ± 2) mm.

5.3.2 Test burner position

Move the burner to an angle of 45°.

5.3.3 Test performance

Position the toy vertically.

Apply the test flame to the toy for (5 ± 0.5) s, so that the test flame makes contact at least 20 mm above the lower edge of the toy and/or attachment and with a distance measured from the closest point of the burner tube, horizontally to the surface of the toy of approximately 5 mm.

If ignition occurs, measure the duration of flaming and the maximum distance between the upper edge of the burnt area and the point of application of the flame.

5.4 Test relating to flowing elements of toys to be worn on the head (except those covered by 4.2.2 and 4.2.3), hoods, head-dresses etc. and fabric masks which partially or fully cover the head, disguise costumes and toys intended to be entered by a child (see A.7)

5.4.1 Preparation of sample

Each test shall be carried out on a new toy. If advice to the consumer, for example a care label on the toys or its packaging

- indicates that the toy is not intended to be washed, it shall not be washed or soaked before testing,
- recommends a method of washing or cleaning, the article shall be treated in accordance with these recommendations which are regarded as instructions from the manufacturer
- gives no information relating to washing or cleaning, disguise costumes and toys intended to be entered by a child shall be treated, before test, in accordance with the following instructions.

Immerse the toy in tap water (approximately 20 °C) at a ratio of at least 1:20 mass of toy to volume of water, and allow it to stand for 10 min. Drain and repeat twice. Rinse by immersing the toy in demineralized water for 2 min. Drain and dry by a method appropriate to the toy and, where appropriate, restore the pile as near as possible to its original condition.

Cut test samples with dimensions of at least 610 mm x 100 mm from each material available on the toy. Each test sample shall be made of one material. Where possible, the sample should not include seamed edges or edges decorated with lace trimmings. As seams modify the rate of spread of flame, they shall be placed in the upper part of the sample holder.

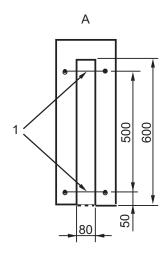
If there is insufficient material to make a full sample as described above, two equal pieces of the same material with dimensions of $310 \text{ mm} \times 100 \text{ mm}$ may be used so that when they overlap, a full sample of at least $610 \text{ mm} \times 100 \text{ mm}$ is obtained. In order to ensure that there is no gap at the overlap, staples may be used to secure the join.

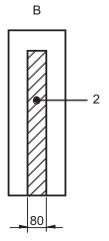
As the rate of spread of flame can be different with the direction of the fabric, where there is enough material, cut the test sample with the length corresponding to the vertical direction of the toy when in use.

5.4.2 Holding the sample

Place the sample on the sample holder as shown in Figure 1, slightly tensioned to avoid creases, waving or curling.

Dimensions in millimetres





Key

- A Top side
- B Underside
- 1 100 % mercerized white cotton marker threads
- 2 Sample

Figure 1 - Test relating to flowing elements of toys to be worn on the head (except those covered by 4.2.2 and 4.2.3), hoods, head-dresses etc. and fabric masks which partially or fully cover the head, disguise costumes and to toys intended to be entered by a child

For toys corresponding to **4.2.5** and **4.3**, the outside surface of the material when in use, shall be positioned face up.

If the material of toys corresponding to 4.4 has non-identical surfaces, both sides shall be tested.

Attach the marker threads at points A and B of Figure 2 across the sample at no more than 2 mm from the surface of the sample, with a device to indicate when the marker thread is severed.

Position the sample holder at $(45 \pm 1)^{\circ}$ to the horizontal.

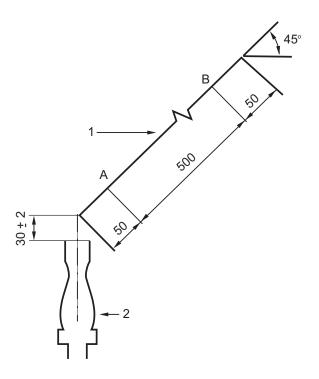
5.4.3 Test flame

Adjust the flame height to (40 ± 3) mm.

5.4.4 Test burner position

Position the burner vertically in order to have a distance between the edge and the top of the burner of (30 ± 2) mm (see Figure 2).

Dimensions in millimetres



Key

A and B Location of 100 % mercerised white cotton marker threads

- 1 Sample
- 2 Burner

Figure 2 - Gas burner

5.4.5 Test performance

Maintain the burner with the flame as indicated above for (10 ± 1) s.

If flaming occurs, start the timing device when the first marker thread is severed by the flame and stop it when the second marker thread is severed.

5.4.6 Results

If, after applying the flame, the sample fails to ignite and if the first marker thread is not severed, the rate of spread of flame is equal to 0.

If flaming occurs and the first marker thread is severed and the flame extinguishes before severing the second marker thread, the material tested is considered as self-extinguishing.

If the second marker thread is severed, note the time and calculate the rate of spread of flame in mm/s. Round the resulting value to the nearest mm/s.

5.5 Test for soft-filled toys with a maximum dimension of 520 mm or less

5.5.1 Test flame

Adjust the flame height to (20 ± 2) mm.

5.5.2 Test burner position

Move the burner to an angle of 45°.

5.5.3 Test performance

Position the toy vertically, i.e. with the head uppermost, if it has one, or otherwise so that the toy presents the maximum unhindered vertical area of its surface to the spread of flame.

Apply the test flame to the toy for (3 ± 0.5) s so that the distance between the edge of the burner tube and the toy is approximately 5 mm and the test flame makes contact between 20 mm and 50 mm above the lower edge of the toy.

After removal of the test flame, measure the time taken for the flame to spread on the surface of the toy until the top of the flames first reach the height of the uppermost toy surface.

If flaming occurs and the flame extinguishes before reaching the height of the uppermost toy surface, the tested toy is considered as self-extinguishing.

5.6 Test for soft-filled toys with a maximum dimension greater than 520 mm

5.6.1 Test flame

Adjust the flame height to (20 ± 2) mm.

5.6.2 Test burner position

Move the burner to an angle of 45°.

5.6.3 Test performance

Position the toy vertically, i.e. with the head uppermost, if it has one, or otherwise so that the toy presents the maximum unhindered vertical area of its surface to the spread of flame, supported at least by two vertical metal supports as shown in Figure 3. The metal supports shall be equipped with attachment points to which a horizontal 100 % cotton mercerized thread can be affixed (white mercerized threads having a maximum linear density of

50 tex). One of the fixing points shall be equipped with a device for indicating the moment that the thread is severed by the flame.

The height of the marker thread above the point where the test flame is to be applied shall be adjusted to be within 500 mm to 520 mm where this will provide surface contact with the toy.

Apply the test flame to the toy for (3 ± 0.5) s so that the distance between the edge of the burner tube and the toy is approximately 5 mm and the test flame makes contact between 20 mm and 50 mm above the lower edge of the toy.

If flaming occurs, start the timing device at the end of the (3 ± 0.5) s flaming and stop it when the marker thread is severed.

If after applying the flame, the sample fails to ignite, the rate of spread of flame is equal to 0.

If flaming occurs, and the flame extinguishes before severing the marker thread, the tested toy is considered as self-extinguishing.

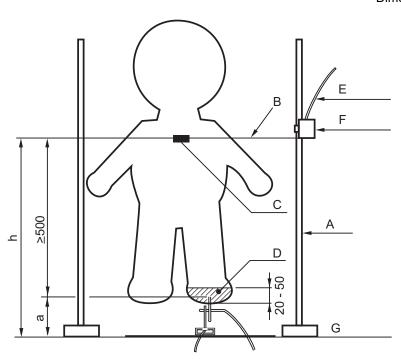
If the marker thread is severed, note the time and calculate the rate of the spread of flame as follows:

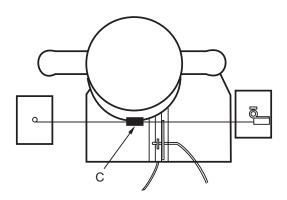
$$(h-a)/t$$

where

- *h* is the height in mm above the bench top of the marker thread;
- a is the height in mm above the bench top at which the test flame was applied to the toy;
- t is the time in seconds that elapsed between removal of the test flame and the severing of the marker thread.

Dimensions in millimetres





Key

- h
- Height in mm above the bench top of the marker thread Height in mm above the bench top at which the test flame was applied Vertical metal support а
- Α
- В Tight marker thread
- С Contact area of marker thread
- Area contact flame D
- Ε At the chronometer
- F Microswitch
- G Test bench

Figure 3 – Test arrangement for soft-filled toys with a maximum dimension greater than 520 mm

6 Test report

A test report shall be provided and shall contain at least the following information:

- a) description and identification of the product;
- b) reference to this European Standard, i.e. EN 71-2;
- c) clauses deemed applicable;
- d) results and conclusions of the tests;
- e) any departure by agreement or otherwise from the test procedures specified, particularly with regard to washing of samples;
- f) details of any washing instructions supplied with a disguise costume or toy intended to be entered by a child.

Annex A (informative)

Background and rationale for this European Standard

A.1 General

The contents of this European Standard consider those toys that could pose a significant risk of injury to a child from the hazards presented by the potential to catch fire.

Suppliers of toys in EU Member States are reminded that there are two routes for compliance with Council Directive 88/378/EEC (safety of toys). The more normal route is to satisfy the harmonised standards as laid down in the directive and published in the Official Journal of the European Communities. An alternative route for 'toys which do not conform in whole or in part to the standards' is by way of an EC-type examination which is described in Article 10 of the directive.

Several data-bases were consulted during the preparation of the standard, including those of the United Kingdom's 'Home Accident Surveillance System' and the United States' Consumer Product Safety Commission. There was no indication from these sources that accidents were occurring due to direct contact of children with burning material in toys. It could be argued that the standards/legislation over the years have resulted in safer toy products with respect to *flammability*.

A.2 Scope

This sets out the main categories of toys which are dealt with in this European Standard, but it should be noted that there are categories of flammable materials which are prohibited in all toys.

A.3 General requirements (see 4.1)

The requirements for flammable solids and gases have in the past led to confusion. Highly flammable solids may be defined as those which readily catch fire after brief contact with a source of ignition and which continue to burn or to be consumed after removal of the ignition source. In this case, only solids that ignite instantaneously and are rapidly consumed should fall into this category. Plastics, paper textiles etc. will all burn, but should not be considered as flammable solids in the context of these requirements. Any substance that is gaseous and flammable at room temperature should be considered as a flammable gas.

A.4 Toys to be worn on the head (see 4.2)

This clause is intended to cover those articles with elements that could become ignited without the child's knowledge. The requirement and test methods of 4.2.4 apply also to those masks that fully cover the face or the whole head – whether or not they have the attachments referred to in this subclause.

A.5 Toy disguise costumes and toys intended to be worn by a child in play (see 4.3)

These include for example cowboy suits, nurses' outfits etc. and long flowing capes etc. not attached to headwear covered by 4.2.5. In a change to the previous version of the standard to ensure a wider range of testing (principally, to cover small sizes of costumes etc.), the test sample may be constructed in two equal parts.

A.6 Toys intended to be entered by a child (see 4.4)

These include for example toy tents, puppet theatres, wigwams and play tunnels. It is thought unlikely that any such toy would escape testing because of insufficient sample size. The *flaming debris* requirement has been limited to those materials that have a rate of flame spread greater than 20 mm/s. Products produced from nylon and other man-made materials can produce *flaming debris* and yet are extensively used in the production of children's clothing because they have a relatively slow rate of flame spread. This has led to the use of more hazardous materials that meet the *flaming debris* requirement but have a more rapid spread of flame.

A.7 Test relating to disguise costumes and toys intended to be entered by a child (see 5.4)

The U-shaped double frame has been designed to ensure that the material is secured throughout the test. When materials are subjected to heating, they react differently depending upon the type. There is a tendency for some materials to shrink away from the flame source. By specifying the sample holder, this effect has been minimised and inconsistencies between the laboratories reduced. The important criterion here is not the speed of ignition but the rate of flame spread. There are practical difficulties in testing toys that have seamed edges and edges decorated with trimmings. When it is possible to prepare a representative sample without their inclusion, this should be done.

Annex ZA

(informative)

Clauses of this European Standard addressing essential requirements or other provisions of EU Directives

This European Standard has been prepared under a mandate given to CEN by the European Commission and the European Free Trade Association and supports essential requirements of EU Directive 88/378/EEC.

WARNING: Other requirements and other EU Directives may be applicable to the product(s) falling within the scope of this standard. In particular the Dangerous Substance Directive 67/548/EEC

The following clauses of this standard as detailed in Table ZA.1, are likely to support requirements of Directive 88/378/EEC.

Table ZA.1 - Correspondence between this European Standard and EU Directives

Essential Requirements of Directive 88/378/EEC as given in its Annex II	Corresponding clause of this part of EN 71.
II.1 j) (Particular risks)	Clauses 4 and 5
II.2 a) (Particular risks)	Clauses 4 and 5
1.1 and 1.2 (General principles)	Clauses 4.3 and 4.4

Bibliography

- [1] EN 1103:1995, Textiles Burning behaviour Fabrics for apparel Details procedure to determine the burning behaviour of fabrics for apparel
- [2] EN 50088:1996, Safety of electric toys
- [3] EN 62115, Electric toys Safety (IEC 62115 : 2003 + A1 :2004, modified)

BSI — British Standards Institution

BSI is the independent national body responsible for preparing British Standards. It presents the UK view on standards in Europe and at the international level. It is incorporated by Royal Charter.

Revisions

British Standards are updated by amendment or revision. Users of British Standards should make sure that they possess the latest amendments or editions.

It is the constant aim of BSI to improve the quality of our products and services. We would be grateful if anyone finding an inaccuracy or ambiguity while using this British Standard would inform the Secretary of the technical committee responsible, the identity of which can be found on the inside front cover. Tel: +44 (0)20 8996 9000. Fax: +44 (0)20 8996 7400.

BSI offers members an individual updating service called PLUS which ensures that subscribers automatically receive the latest editions of standards.

Buying standards

Orders for all BSI, international and foreign standards publications should be addressed to Customer Services. Tel: +44 (0)20 8996 9001. Fax: +44 (0)20 8996 7001. Email: orders@bsi-global.com. Standards are also available from the BSI website at http://www.bsi-global.com.

In response to orders for international standards, it is BSI policy to supply the BSI implementation of those that have been published as British Standards, unless otherwise requested.

Information on standards

BSI provides a wide range of information on national, European and international standards through its Library and its Technical Help to Exporters Service. Various BSI electronic information services are also available which give details on all its products and services. Contact the Information Centre. Tel: +44 (0)20 8996 7111. Fax: +44 (0)20 8996 7048. Email: info@bsi-global.com.

Subscribing members of BSI are kept up to date with standards developments and receive substantial discounts on the purchase price of standards. For details of these and other benefits contact Membership Administration.

Tel: +44 (0)20 8996 7002. Fax: +44 (0)20 8996 7001.

Email: membership@bsi-global.com.

Information regarding online access to British Standards via British Standards Online can be found at http://www.bsi-global.com/bsonline.

Further information about BSI is available on the BSI website at http://www.bsi-global.com.

Copyright

Copyright subsists in all BSI publications. BSI also holds the copyright, in the UK, of the publications of the international standardization bodies. Except as permitted under the Copyright, Designs and Patents Act 1988 no extract may be reproduced, stored in a retrieval system or transmitted in any form or by any means—electronic, photocopying, recording or otherwise—without prior written permission from BSI.

This does not preclude the free use, in the course of implementing the standard, of necessary details such as symbols, and size, type or grade designations. If these details are to be used for any other purpose than implementation then the prior written permission of BSI must be obtained.

Details and advice can be obtained from the Copyright & Licensing Manager. Tel: +44 (0)20 8996 7070. Fax: +44 (0)20 8996 7553. Email: copyright@bsi-global.com.

BSI 389 Chiswick High Road London W4 4AL